Ecoglo International Limited

Technical Manual for Photoluminescent Exit Signs



Contents:

Photoluminescent Exit Signs Specification3	
Appendices9	



Section 26 53 00

Ecoglo Photoluminescent Exit Signs

This specification has been numbered, organized and formatted in accordance with the MasterFormat, Section Format and Page Format documents published jointly by Construction Specifications Institute (CSI). For convenience, all products are contained within Section 26 53 00 (Photoluminescent Exit Signs) but if desired may be edited/adapted to suit any other Section(s) of Work in accordance with project requirements.

It is offered as a guide to experienced and knowledgeable construction professionals who assume full responsibility for its interpretation and use.

Square brackets [] containing text indicate an option to be considered/inserted by the specifier. Remove brackets and unused options before printing.

Section 26 53 00

Photoluminescent Exit Signs

Part 1 General

- 1.1 Summary
 - A Work Included: Supply and installation of photoluminescent exit signs.
- 1.2 References
 - A [National Fire Protection Association (NFPA) 101 Life Safety Code]
 [International Building Code / International Fire Code (IBC/IFC)]
 - B UL 924, Standard for Emergency Lighting and Power Equipment

1.3 Design Requirements

A Illumination: Where photoluminescent exit signs are installed, they shall be provided with not less than 54 lux of illumination for not less than 60 minutes prior to periods when the building is occupied, and continuously during the building occupancy.

1.4 Quality Assurance

A Manufacturer Qualifications: to have a minimum of 20 years' experience manufacturing photoluminescent materials.

1.5 Submittals

Submit the following [in accordance with Section 01 33 00 – Submittal Procedures]:

- 1 Product Data: Manufacturer's printed product data sheets for materials used in system.
- 2 Shop Drawings: Provide drawings showing details, dimensions, extent of work, and other data necessary for the satisfactory installation of the products stated herein.
- 3 Manufacturer's Instructions: Pre-printed material describing installation of product, system or material, including special notices, Safety Data Sheets outlining hazards and safety precautions and maintenance and cleaning instructions.
- 4 Test Reports: Showing compliance with required standards, ordinances and codes.
- Substitutions: Not permitted, however requests for substitutions will be considered provided substitute products and methods of execution are submitted at least 15 days prior to the bid closing date. All requests shall include test results, product descriptions, confirmation of piece design and engineering calculations meeting design criteria.

1.6 Delivery, Storage and Handling

A Handle and store Products in a manner to prevent damage,

- deterioration and soiling to Products, other building components, assemblies, other Products, the structure, the Site and surrounding property and in accordance with manufacturer's instructions.
- B Store packaged or bundled Products in original and undamaged containers and packaging with manufacturer's seals and labels intact. Do not remove from packaging or containers until ready to be installed
- C Store products subject to damage from weather in weatherproof enclosures.

1.7 Warranty

- A Provide manufacturer's limited warranty. Warranty to cover defects in materials and workmanship.
 - 1 High Temperature Curing (HTC) Signs: (5) years from date of delivery of the signs.
 - 2 30 Year Warranty on photoluminescent performance of HTC Signs when positioned indoors.

Part 2 Products

- 2.1 Manufacturers
 - A Contract Documents are based on products by Ecoglo International Ltd (www.ecoglo.com)
 - B Substitutions: [Under provisions of Division 01.] [Not permitted.]

2.2 Materials

- A Photoluminescent pigment embedded in thermoset polyester manufactured using a High Temperature Manufacturing (HTC) process at a temperature exceeding 160°C to integrally bond the active ingredients to 5005 0.9mm aluminium (aluminum) sheet.
- B All HTC Signs to meet or exceed the performance criteria specified in the following tests or standards.

PC = Performance Criteria

a. UV Resistance

ASTM G155-04 Cycle 1 1000hrs, Standard Practice for Operating Xenon Arc Light Apparatus for Exposure of Nonmetallic Materials. PC – Loss in luminance after exposure < 10%

b. Salt Spray Resistance

ASTM B117-97, Standard Practice for Operating Salt Spray (Fog) Apparatus. PC – Slight corrosion build up along scribes, no blistering or filiform growth along scribes.

c. Washability

ASTM D4828-94 (2003), Standard Test Methods for Practical Washability of Organic Coatings. PC – crayon, pen, 3M soil: all rating 10, being complete removal of soilant.

d. Rate of Burning

ASTM D635-03, Standard Test Method for Rate of Burning and/or

Extent and Time of Burning of Plastics in a Horizontal Position. PC – Time of burn 0 seconds, does not burn.

e. Surface Flammability

ASTM E162-02, Standard Test Method for Surface Flammability of Materials Using a Radiant Heat Energy Source. PC – Flame spread index 7.6, ignites with difficulty.

f. Toxicity

Bombardier Toxic Gas Generation Test SMP800-C. PC – Pass.

g. Radioactivity

ASTM D3648-2004, Standard Practices for the Measurement of Radioactivity. PC – Pass.

h. Visibility

UL 924 Standard for Exit Signs, Emergency Lighting, and Power Equipment. PC – Pass.

i. High Temperature Curing

Independently tested by placing 3 samples in an oven at 150°C for 20 minutes and then examining the samples after removing from the oven. PC – the samples shall have no shrinkage, delamination, distortion, or yellowing.

C Frame and mounting components: 6060T5 aluminium (aluminum) clear anodized to Class 1, .0007" (20 microns) thickness.

2.3 Components

- A Basis of design: Ecoglo UL 924 Photoluminescent Exit Signs
 - 1 Description:
 - a. Stores energy from ambient fluorescent, metal halide or mercury vapor light
 - b. Non-toxic, non-radioactive
 - c. UL 924 Listed
 - d. [Aluminium ceiling or flag mounting kit]
- Visibility rating: [50 feet] [75 feet]
 As per Schedule attached at end of Section] [As indicated in drawings]
- Mounting type: [Ceiling] [Flag] [Surface][As per Schedule attached at end of Section] [As indicated in drawings]

Click here to view Ecoglo Exit Signs

SPEC NOTE: The listed data included below provide product information for comparison purposes.

Product Code	Product Name	Sign Size	Maximum
			Viewing Distance
S20-UL-EX353183-50	Exit	353mm x 183mm	50 feet (15.24m)
S20-UL-EX481249-75	Exit	481mm x 249mm	75 feet (22.86m)
S20-UL-EXR353183-50	Exit Right	353mm x 183mm	50 feet (15.24m)
S20-UL-EXR481249-75	Exit Right	481mm x 249mm	75 feet (22.86m)
S20-UL-EXL353183-50	Exit Left	353mm x 183mm	50 feet (15.24m)
S20-UL-EXL481249-75	Exit Left	481mm x 249mm	75 feet (22.86m)
S20-UL-EXRL353183-50	Exit Double Arrow	353mm x 183mm	50 feet (15.24m)
S20-UL-EXRL481249-75	Exit Double Arrow	481mm x 249mm	75 feet (22.86m)
S20-UL-RMR392223-50	Pictogram Right Arrow	392mm x 223mm	50 feet (15.24m)
S20-UL-RMR480280-75	Pictogram Right Arrow	480mm x 280mm	75 feet (22.86m)
S20-UL-RML392223-50	Pictogram Left Arrow	392mm x 223mm	50 feet (15.24m)
S20-UL-RML480280-75	Pictogram Left Arrow	480mm x 280mm	75 feet (22.86m)
S20-UL-RMUA392223-50	Pictogram Up Arrow	392mm x 223mm	50 feet (15.24m)
S20-UL-RMUA480280-75	Pictogram Up Arrow	480mm x 280mm	75 feet (22.86m)
S20-UL-RMDA392223-50	Pictogram Down Arrow	392mm x 223mm	50 feet (15.24m)
S20-UL-RMDA480280-75	Pictogram Down Arrow	480mm x 280mm	75 feet (22.86m)
S20-UL-RMUR392223-50	Pictogram Up Right Arrow	392mm x 223mm	50 feet (15.24m)
S20-UL-RMUR480280-75	Pictogram Up Right Arrow	480mm x 280mm	75 feet (22.86m)
S20-UL-RMDR392223-50	Pictogram Down Right Arrow	392mm x 223mm	50 feet (15.24m)
S20-UL-RMDR480280-75	Pictogram Down Right Arrow	480mm x 280mm	75 feet (22.86m)
S20-UL-RMUL392223-50	Pictogram Up Left Arrow	392mm x 223mm	50 feet (15.24m)
S20-UL-RMUL480280-75	Pictogram Up Left Arrow	480mm x 280mm	75 feet (22.86m)
S20-UL-RMDL392223-50	Pictogram Down Left Arrow	392mm x 223mm	50 feet (15.24m)
S20-UL-RMDL480280-75	Pictogram Down Left Arrow	480mm x 280mm	75 feet (22.86m)

Part 3 Execution

3.1 Examination

- A Before installation, examine surfaces on which the Work of this Section depends. Notify [Contractor] if surfaces do not comply with requirements of this Section.
- B Do not proceed with Work of this Section until all unsatisfactory conditions have been corrected, if any.
- C Commencement of Work will imply acceptance of surfaces.

3.2 Preparation

A Clean surfaces to remove debris, dirt, dust, grease, oil, loose material, or other matter that may affect installation of photoluminescent products.

3.3 Installation

- A Install Signs [as per Schedule attached at end of Section] [as indicated in Drawings].
- B Unless otherwise indicated in the specifications, install Signs in accordance with manufacturer's instructions. Obtain written instructions directly from manufacturer.

3.4 Cleaning

A At completion of installation, clean soiled Sign surfaces in accordance with manufacturer's instructions.

3.5 Waste Management and Disposal

A Separate waste materials for [reuse] [and] [recycling] at nearest used building materials facility.

3.6 Protection

A Do not allow heavy objects to come into contact with installed Signs.

3.7 Signage Schedule

Specification articles (product selections) contained within square brackets [] are shown as example choices only.

Sign Designation	Product Code	Mounting Brackets
[Sign designation on drawing]	[S20-UL-RML480280-75]	[Flag]
[Sign designation on drawing]	[S20-UL-RMDA392223-50]	[Surface]

End of Section

Appendices to

Ecoglo International Ltd Technical Manual for Photoluminescent Exit Signs



Contents:

Appendix 1 – Product Data Sheets	11
Appendix 2 – Installation Instructions	24
Appendix 3 – Product Test Reports	32
Appendix 4 – Safety Data Sheets	56
Appendix 5 – Quality Assurance Document	58
Appendix 6 – Warranties	60
Appendix 7 - Maintenance and Cleaning Instructions	62

Appendix 1

Ecoglo International Ltd

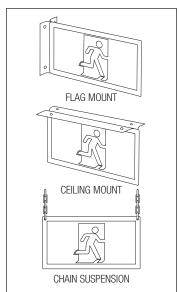
Product Data Sheets

Product Data Sheet - Exit UL-EX

2020 V1







Ecoglo "Exit" S20 Signs are designed to clearly mark the direction of travel to the nearest exit. The signs will be clearly visible and readily understandable under all conditions of foreseeable use, including emergency conditions.

SIGN DEFINITION

Exit straight on from here.

UL 924 LISTED

Ecoglo "Exit" S20 signs are UL 924 tested and listed. UL Product File No: E516232

COMPLIANCE

Ecoglo "Exit" S20 signs are UL924 tested to meet viewing distances of 50 feet (15.24 metres) and 75 feet (22.86 metres) for compliance with NFPA 101 Life Safety Code, IFC and any other performance based building codes.

PERFORMANCE

The signs will be operational for at least 90 minutes after failure of the main lighting provided they have been continuously illuminated by a reliable light source with a minimum of 5 ft-candles (54 lux).

Luminance - S20 grade signs easily exceed PSPA class G **UV Resistance** - Loss of luminance after 1000 hrs ASTM G-155 Cycle 1 exposure: <10%

Salt Spray Resistance – ASTM B117: Pass Washability – ASTM D4828: Pass Rate of Burning – ASTM D635: Pass

Surface Flammability - ASTM E162: Pass

Toxicity - Bombardier Toxic Gas Generation Test SMP800-C: Pass

Radioactivity - ASTM D3648: Pass

COMPOSITION

The high visibility flat panel is manufactured from 5005 0.9mm aluminium sheet. Custom made photoluminescent pigments are embedded in thermoset polyester carriers to integrally bond the active ingredients onto the aluminium sheet following curing at high temperature.

INSTALLATION

Signs are supplied with fixers for mounting flat on a wall. Brackets for ceiling or flag mounting are also available.

ORDERING

The product is available in 2 sizes to meet viewing distances of 50 feet (15.24 metres) and 75 feet (22.86 metres).

PRODUCT CODE	PRODUCT	SIGN SIZE	MAXIMUM VIEWING DISTANCE
S20-UL-EX353183-50	Exit	353mm x 183mm	50 feet (15.24m)
S20-UL-EX481249-75	Exit	481mm x 249mm	75 feet (22.86m)
Mounting Brackets (Take one sign or two signs back to back)			
BR1-353 Ceiling Mount Bracket for S20-UL-EX353183-50			
BR1-481	Ceiling Mount Bracket for S20-UL-EX481249-75		
BR1-183	Flag Mount Bracket for S20-UL-EX353183-50		
BR1-249	Flag Mount Bracket for S20-UL-EX481249-75		

Chain suspension is also available.

Contact

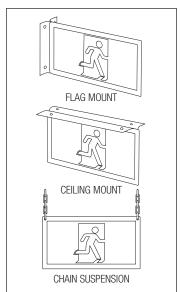
Ecoglo International Limited

Product Data Sheet - Exit Right UL-EXR

2020 V1







Ecoglo "Exit Right" S20 Signs are designed to clearly mark the direction of travel to the nearest exit. The signs will be clearly visible and readily understandable under all conditions of foreseeable use, including emergency conditions.

SIGN DEFINITION

Exit right from here.

UL 924 LISTED

Ecoglo "Exit Right" S20 signs are UL 924 tested and listed. UL Product File No: E516232

COMPLIANCE

Ecoglo "Exit Right" S20 signs are UL924 tested to meet viewing distances of 50 feet (15.24 metres) and 75 feet (22.86 metres) for compliance with NFPA 101 Life Safety Code, IFC and any other performance based building codes.

PERFORMANCE

The signs will be operational for at least 90 minutes after failure of the main lighting provided they have been continuously illuminated by a reliable light source with a minimum of 5 ft-candles (54 lux).

Luminance - S20 grade signs easily exceed PSPA class G UV Resistance - Loss of luminance after 1000 hrs ASTM G-155

Cycle 1 exposure: <10%

Salt Spray Resistance – ASTM B117: Pass Washability – ASTM D4828: Pass Rate of Burning – ASTM D635: Pass Surface Flammability - ASTM E162: Pass

Toxicity - Bombardier Toxic Gas Generation Test SMP800-C: Pass

Radioactivity - ASTM D3648: Pass

COMPOSITION

The high visibility flat panel is manufactured from 5005 0.9mm aluminium sheet. Custom made photoluminescent pigments are embedded in thermoset polyester carriers to integrally bond the active ingredients onto the aluminium sheet following curing at high temperature.

INSTALLATION

Signs are supplied with fixers for mounting flat on a wall. Brackets for ceiling or flag mounting are also available.

ORDERING

The product is available in 2 sizes to meet viewing distances of 50 feet (15.24 metres) and 75 feet (22.86 metres).

PRODUCT CODE	PRODUCT	SIGN SIZE	MAXIMUM VIEWING DISTANCE
S20-UL-EXR353183-50	Exit Right	353mm x 183mm	50 feet (15.24m)
S20-UL-EXR481249-75	Exit Right	481mm x 249mm	75 feet (22.86m)
Mounting Brackets (Take one sign or two signs back to back)			
BR1-353 Ceiling Mount Bracket for S20-UL-EXR353183-50			
BR1-481	Ceiling Mount Bracket for S20-UL-EXR481249-75		
BR1-183	Flag Mount Bracket for S20-UL-EXR353183-50		
BR1-249	Flag Mount Bracket for S20-UL-EXR481249-75		

Chain suspension is also available.

Contact

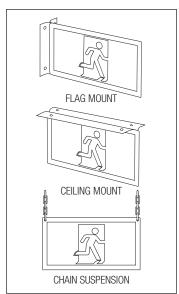
Ecoglo International Limited

Product Data Sheet - Exit Left UL-EXL









Ecoglo "Exit Left" S20 Signs are designed to clearly mark the direction of travel to the nearest exit. The signs will be clearly visible and readily understandable under all conditions of foreseeable use, including emergency conditions.

SIGN DEFINITION

Exit left from here.

UL 924 LISTED

Ecoglo "Exit Left" S20 signs are UL 924 tested and listed. UL Product File No: E516232

COMPLIANCE

Ecoglo "Exit Left" S20 signs are UL924 tested to meet viewing distances of 50 feet (15.24 metres) and 75 feet (22.86 metres) for compliance with NFPA 101 Life Safety Code, IFC and any other performance based building codes.

PERFORMANCE

The signs will be operational for at least 90 minutes after failure of the main lighting provided they have been continuously illuminated by a reliable light source with a minimum of 5 ft-candles (54 lux).

Luminance - S20 grade signs easily exceed PSPA class G UV Resistance - Loss of luminance after 1000 hrs ASTM G-155

Cycle 1 exposure: <10%

Salt Spray Resistance – ASTM B117: Pass Washability – ASTM D4828: Pass Rate of Burning – ASTM D635: Pass Surface Flammability - ASTM E162: Pass

Toxicity - Bombardier Toxic Gas Generation Test SMP800-C: Pass

Radioactivity - ASTM D3648: Pass

COMPOSITION

The high visibility flat panel is manufactured from 5005 0.9mm aluminium sheet. Custom made photoluminescent pigments are embedded in thermoset polyester carriers to integrally bond the active ingredients onto the aluminium sheet following curing at high temperature.

INSTALLATION

Signs are supplied with fixers for mounting flat on a wall. Brackets for ceiling or flag mounting are also available.

ORDERING

The product is available in 2 sizes to meet viewing distances of 50 feet (15.24 metres) and 75 feet (22.86 metres).

PRODUCT CODE	PRODUCT	SIGN SIZE	MAXIMUM VIEWING DISTANCE
S20-UL-EXL353183-50	Exit Left	353mm x 183mm	50 feet (15.24m)
S20-UL-EXL481249-75	Exit Left	481mm x 249mm	75 feet (22.86m)
Mounting Brackets (Take one sign or two signs back to back)			
BR1-353	11-353 Ceiling Mount Bracket for S20-UL-EXL353183-50		
BR1-481	Ceiling Mount Bracket for S20-UL-EXL481249-75		
BR1-183	Flag Mount Bracket for S20-UL-EXL353183-50		
BR1-249	Flag Mount Bracket for S20-UL-EXL481249-75		

Chain suspension is also available.

Contact


Ecoglo International Limited

Product Data Sheet - Exit Double Arrow UL-EXRL

2020 V1







Ecoglo "Exit Double Arrow" S20 Signs are designed to clearly mark the direction of travel to the nearest exit. The signs will be clearly visible and readily understandable under all conditions of foreseeable use, including emergency conditions.

SIGN DEFINITION

Exit right or left from here.

UL 924 LISTED

Ecoglo "Exit Double Arrow" S20 signs are UL 924 tested and listed. UL Product File No: E516232

COMPLIANCE

Ecoglo "Exit Double Arrow" S20 signs are UL924 tested to meet viewing distances of 50 feet (15.24 metres) and 75 feet (22.86 metres) for compliance with NFPA 101 Life Safety Code, IFC and any other performance based building codes.

PERFORMANCE

The signs will be operational for at least 90 minutes after failure of the main lighting provided they have been continuously illuminated by a reliable light source with a minimum of 5 ft-candles (54 lux).

Luminance - S20 grade signs easily exceed PSPA class G **UV Resistance** - Loss of luminance after 1000 hrs ASTM G-155 Cycle 1 exposure: <10%

Salt Spray Resistance – ASTM B117: Pass Washability – ASTM D4828: Pass

Rate of Burning – ASTM D635: Pass Surface Flammability - ASTM E162: Pass

Toxicity - Bombardier Toxic Gas Generation Test SMP800-C: Pass

Radioactivity - ASTM D3648: Pass

COMPOSITION

The high visibility flat panel is manufactured from 5005 0.9mm aluminium sheet. Custom made photoluminescent pigments are embedded in thermoset polyester carriers to integrally bond the active ingredients onto the aluminium sheet following curing at high temperature.

INSTALLATION

Signs are supplied with fixers for mounting flat on a wall. Brackets for ceiling or flag mounting are also available.

ORDERING

The product is available in 2 sizes to meet viewing distances of 50 feet (15.24 metres) and 75 feet (22.86 metres).

PRODUCT CODE	PRODUCT	SIGN SIZE	MAXIMUM VIEWING DISTANCE
S20-UL-EXRL353183-50	Exit Double Arrow	353mm x 183mm	50 feet (15.24m)
S20-UL-EXRL481249-75	Exit Double Arrow	481mm x 249mm	75 feet (22.86m)
Mounting Brackets (Take one sign or two signs back to back)			
BR1-353 Ceiling Mount Bracket for S20-UL-EXRL353183-50			
BR1-481	BR1-481 Ceiling Mount Bracket for S20-UL-EXRL481249-75		
BR1-183	Flag Mount Bracket for S20-UL-EXRL353183-50		
BR1-249	Flag Mount Bracket for S20-UL-EXRL481249-75		

Chain suspension is also available.

Contact

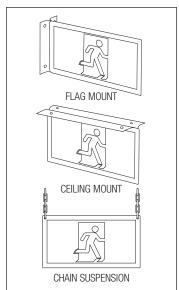
Ecoglo International Limited

Product Data Sheet - Pictogram Right Arrow UL-RMR









Ecoglo "Pictogram Right Arrow" S20 Signs are designed to clearly mark the direction of travel to the nearest exit. The signs will be clearly visible and readily understandable under all conditions of foreseeable use, including emergency conditions.

SIGN DEFINITION

Exit right from here.

UL 924 LISTED

Ecoglo "Pictogram Right Arrow" S20 signs are UL 924 tested and listed. UL Product File No: E516232

COMPLIANCE

Ecoglo "Pictogram Right Arrow" S20 signs are UL924 tested to meet viewing distances of 50 feet (15.24 metres) and 75 feet (22.86 metres) for compliance with NFPA 101 Life Safety Code and any other performance based building codes. Pictogram graphics and meanings are in compliance with NFPA 170 and ISO 16069.

PERFORMANCE

The signs will be operational for at least 90 minutes after failure of the main lighting provided they have been continuously illuminated by a reliable light source with a minimum of 5 ft-candles (54 lux).

Luminance - S20 grade signs easily exceed PSPA class G
UV Resistance - Loss of luminance after 1000 hrs ASTM G-155

Cycle 1 exposure: <10%

Salt Spray Resistance – ASTM B117: Pass Washability – ASTM D4828: Pass

Rate of Burning — ASTM D635: Pass Surface Flammability - ASTM E162: Pass

Toxicity - Bombardier Toxic Gas Generation Test SMP800-C: Pass

Radioactivity - ASTM D3648: Pass

COMPOSITION

The high visibility flat panel is manufactured from 5005 0.9mm aluminium sheet. Custom made photoluminescent pigments are embedded in thermoset polyester carriers to integrally bond the active ingredients onto the aluminium sheet following curing at high temperature.

INSTALLATION

Signs are supplied with fixers for mounting flat on a wall. Brackets for ceiling or flag mounting are also available.

ORDERING

The product is available in 2 sizes to meet viewing distances of 50 feet (15.24 metres) and 75 feet (22.86 metres).

PRODUCT CODE	PRODUCT	SIGN SIZE	MAXIMUM VIEWING DISTANCE
S20-UL-RMR392223-50	Pictogram Right Arrow	392mm x 223mm	50 feet (15.24m)
S20-UL-RMR480280-75	Pictogram Right Arrow	480mm x 280mm	75 feet (22.86m)
Mounting Brackets (Take one sign or two signs back to back)			
BR1-392	Ceiling Mount Bracket for S20-UL-RMR392223-50		
BR1-480	Ceiling Mount Bracket for S20-UL-RMR480280-75		
BR1-223	Flag Mount Bracket for S20-UL-RMR392223-50		
BR1-280	Flag Mount Bracket for S20-UL-RMR480280-75		

Chain suspension is also available.


Contact


Ecoglo International Limited

Product Data Sheet - Pictogram Left Arrow UL-RML

2020 V1







Ecoglo "Pictogram Left Arrow" S20 Signs are designed to clearly mark the direction of travel to the nearest exit. The signs will be clearly visible and readily understandable under all conditions of foreseeable use, including emergency conditions.

SIGN DEFINITION

Exit left from here.

UL 924 LISTED

Ecoglo "Pictogram Left Arrow" S20 signs are UL 924 tested and listed. UI Product File No: E516232

COMPLIANCE

Ecoglo "Pictogram Left Arrow" S20 signs are UL924 tested to meet viewing distances of 50 feet (15.24 metres) and 75 feet (22.86 metres) for compliance with NFPA 101 Life Safety Code and any other performance based building codes. Pictogram graphics and meanings are in compliance with NFPA 170 and ISO 16069.

PERFORMANCE

The signs will be operational for at least 90 minutes after failure of the main lighting provided they have been continuously illuminated by a reliable light source with a minimum of 5 ft-candles (54 lux).

Luminance - S20 grade signs easily exceed PSPA class G UV Resistance - Loss of luminance after 1000 hrs ASTM G-155

Cycle 1 exposure: <10%

Salt Spray Resistance – ASTM B117: Pass Washability – ASTM D4828: Pass Rate of Burning – ASTM D635: Pass Surface Flammability - ASTM E162: Pass

Toxicity - Bombardier Toxic Gas Generation Test SMP800-C: Pass

Radioactivity - ASTM D3648: Pass

COMPOSITION

The high visibility flat panel is manufactured from 5005 0.9mm aluminium sheet. Custom made photoluminescent pigments are embedded in thermoset polyester carriers to integrally bond the active ingredients onto the aluminium sheet following curing at high temperature.

INSTALLATION

Signs are supplied with fixers for mounting flat on a wall. Brackets for ceiling or flag mounting are also available.

ORDERING

The product is available in 2 sizes to meet viewing distances of 50 feet (15.24 metres) and 75 feet (22.86 metres).

PRODUCT CODE	PRODUCT	SIGN SIZE	MAXIMUM VIEWING DISTANCE
S20-UL-RML392223-50	Pictogram Left Arrow	392mm x 223mm	50 feet (15.24m)
S20-UL-RML480280-75	Pictogram Left Arrow	480mm x 280mm	75 feet (22.86m)
Mounting Brackets (Take one sign or two signs back to back)			
BR1-392 Ceiling Mount Bracket for S20-UL-RML392223 / S20-UL-RMD39223-50			
BR1-480	Ceiling Mount Bracket for S20-UL-RML480280 / S20-UL-RMD480280-75		
BR1-223	Flag Mount Bracket for S20-UL-RML392223-50		
BR1-280	Flag Mount Bracket for S20-UL-RML480280-75		

Chain suspension is also available.


Contact

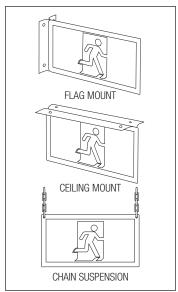
Ecoglo International Limited

Product Data Sheet - Pictogram Up Arrow UL-RMUA

2020 V1







Ecoglo "Pictogram Up Arrow" S20 Signs are designed to clearly mark the direction of travel to the nearest exit. The signs will be clearly visible and readily understandable under all conditions of foreseeable use, including emergency conditions.

SIGN DEFINITION

Exit straight on from here.

UL 924 LISTED

Ecoglo "Pictogram Up Arrow" S20 signs are UL 924 tested and listed. UL Product File No: E516232

COMPLIANCE

Ecoglo "Pictogram Up Arrow" S20 signs are UL924 tested to meet viewing distances of 50 feet (15.24 metres) and 75 feet (22.86 metres) for compliance with NFPA 101 Life Safety Code and any other performance based building codes. Pictogram graphics and meanings are in compliance with NFPA 170 and ISO 16069.

PERFORMANCE

The signs will be operational for at least 90 minutes after failure of the main lighting provided they have been continuously illuminated by a reliable light source with a minimum of 5 ft-candles (54 lux).

Luminance - S20 grade signs easily exceed PSPA class G **UV Resistance** - Loss of luminance after 1000 hrs ASTM G-155

Cycle 1 exposure: <10%

Salt Spray Resistance – ASTM B117: Pass Washability – ASTM D4828: Pass Rate of Burning – ASTM D635: Pass Surface Flammability - ASTM E162: Pass

Toxicity - Bombardier Toxic Gas Generation Test SMP800-C: Pass

Radioactivity - ASTM D3648: Pass

COMPOSITION

The high visibility flat panel is manufactured from 5005 0.9mm aluminium sheet. Custom made photoluminescent pigments are embedded in thermoset polyester carriers to integrally bond the active ingredients onto the aluminium sheet following curing at high temperature.

INSTALLATION

Signs are supplied with fixers for mounting flat on a wall. Brackets for ceiling or flag mounting are also available.

ORDERING

The product is available in 2 sizes to meet viewing distances of 50 feet (15.24 metres) and 75 feet (22.86 metres).

PRODUCT CODE	PRODUCT	SIGN SIZE	MAXIMUM VIEWING DISTANCE
S20-UL-RMUA392223-50	Pictogram Up Arrow	392mm x 223mm	50 feet (15.24m)
S20-UL-RMUA480280-75	Pictogram Up Arrow	480mm x 280mm	75 feet (22.86m)
Mounting Brackets (Take one sign or two signs back to back)			
BR1-392	Ceiling Mount Bracket for S20-UL-RMUA392223-50		
BR1-480	Ceiling Mount Bracket for S20-UL-RMUA480280-75		
BR1-223	Flag Mount Bracket for S20-UL-RMUA392223-50		
BR1-280	Flag Mount Bracket for S20-UL-RMUA480280-75		

Chain suspension is also available.


Contact

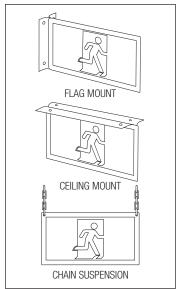
Ecoglo International Limited

Product Data Sheet - Pictogram Down Arrow UL-RMDA

2020 V1







Ecoglo "Pictogram Down Arrow" S20 Signs are designed to clearly mark the direction of travel to the nearest exit. The signs will be clearly visible and readily understandable under all conditions of foreseeable use, including emergency conditions.

SIGN DEFINITION

Exit down from here.

UL 924 LISTED

Ecoglo "Pictogram Down Arrow" S20 signs are UL 924 tested and listed. UL Product File No: E516232

COMPLIANCE

Ecoglo "Pictogram Down Arrow" S20 signs are UL924 tested to meet viewing distances of 50 feet (15.24 metres) and 75 feet (22.86 metres) for compliance with NFPA 101 Life Safety Code and any other performance based building codes. Pictogram graphics and meanings are in compliance with NFPA 170 and ISO 16069.

PERFORMANCE

The signs will be operational for at least 90 minutes after failure of the main lighting provided they have been continuously illuminated by a reliable light source with a minimum of 5 ft-candles (54 lux).

Luminance - S20 grade signs easily exceed PSPA class G
UV Resistance - Loss of luminance after 1000 hrs ASTM G-155

Cycle 1 exposure: <10%

Salt Spray Resistance – ASTM B117: Pass Washability – ASTM D4828: Pass Rate of Burning – ASTM D635: Pass Surface Flammability - ASTM E162: Pass

Toxicity - Bombardier Toxic Gas Generation Test SMP800-C: Pass

Radioactivity - ASTM D3648: Pass

COMPOSITION

The high visibility flat panel is manufactured from 5005 0.9mm aluminium sheet. Custom made photoluminescent pigments are embedded in thermoset polyester carriers to integrally bond the active ingredients onto the aluminium sheet following curing at high temperature.

INSTALLATION

Signs are supplied with fixers for mounting flat on a wall. Brackets for ceiling or flag mounting are also available.

ORDERING

The product is available in 2 sizes to meet viewing distances of 50 feet (15.24 metres) and 75 feet (22.86 metres).

PRODUCT CODE	PRODUCT	SIGN SIZE	MAXIMUM VIEWING DISTANCE
S20-UL-RMDA392223-50	Pictogram Down Arrow	392mm x 223mm	50 feet (15.24m)
S20-UL-RMDA480280-75	Pictogram Down Arrow	480mm x 280mm	75 feet (22.86m)
Mounting Brackets (Take one sign or two signs back to back)			
BR1-392 Ceiling Mount Bracket for S20-UL-RMDA392223-50			
BR1-480	Ceiling Mount Bracket for S20-UL-RMDA480280-75		
BR1-223	Flag Mount Bracket for S20-UL-RMDA392223-50		
BR1-280	Flag Mount Bracket for S20-UL-RMDA480280-75		

Chain suspension is also available.


Contact

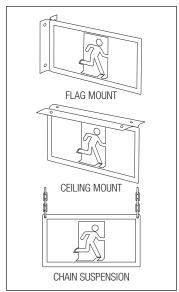
Ecoglo International Limited

Product Data Sheet - Pictogram Up Right Arrow UL-RMUR

2020 V1







Ecoglo "Pictogram Up Right Arrow" S20 Signs are designed to clearly mark the direction of travel to the nearest exit. The signs will be clearly visible and readily understandable under all conditions of foreseeable use, including emergency conditions.

SIGN DEFINITION

Exit up right from here.

UL 924 LISTED

Ecoglo "Pictogram Up Right Arrow" S20 signs are UL 924 tested and listed. UL Product File No: E516232

COMPLIANCE

Ecoglo "Pictogram Up Right Arrow" S20 signs are UL924 tested to meet viewing distances of 50 feet (15.24 metres) and 75 feet (22.86 metres) for compliance with NFPA 101 Life Safety Code and any other performance based building codes. Pictogram graphics and meanings are in compliance with NFPA 170 and ISO 16069.

PERFORMANCE

The signs will be operational for at least 90 minutes after failure of the main lighting provided they have been continuously illuminated by a reliable light source with a minimum of 5 ft-candles (54 lux).

Luminance - S20 grade signs easily exceed PSPA class G
UV Resistance - Loss of luminance after 1000 hrs ASTM G-155

Cycle 1 exposure: <10%

Salt Spray Resistance – ASTM B117: Pass Washability – ASTM D4828: Pass Rate of Burning – ASTM D635: Pass Surface Flammability - ASTM E162: Pass

Toxicity - Bombardier Toxic Gas Generation Test SMP800-C: Pass

Radioactivity - ASTM D3648: Pass

COMPOSITION

The high visibility flat panel is manufactured from 5005 0.9mm aluminium sheet. Custom made photoluminescent pigments are embedded in thermoset polyester carriers to integrally bond the active ingredients onto the aluminium sheet following curing at high temperature.

INSTALLATION

Signs are supplied with fixers for mounting flat on a wall. Brackets for ceiling or flag mounting are also available.

ORDERING

The product is available in 2 sizes to meet viewing distances of 50 feet (15.24 metres) and 75 feet (22.86 metres).

PRODUCT CODE	PRODUCT	SIGN SIZE	MAXIMUM VIEWING DISTANCE		
S20-UL-RMUR392223-50	L-RMUR392223-50 Pictogram Up Right Arrow		50 feet (15.24m)		
S20-UL-RMUR480280-75	Pictogram Up Right Arrow	480mm x 280mm	75 feet (22.86m)		
Mounting Brackets (Take one sign or two signs back to back)					
BR1-392	Ceiling Mount Bracket for S20-UL-RMUR392223-50				
BR1-480	Ceiling Mount Bracket for S20-UL-RMUR480280-75				
BR1-223	Flag Mount Bracket for S20-UL-RMUR392223-50				
BR1-280	Flag Mount Bracket for S20-UL-RMUR480280-75				

Chain suspension is also available.


Contact

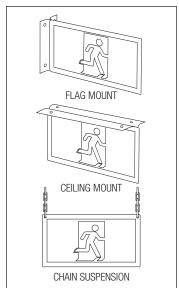
Ecoglo International Limited

Product Data Sheet - Pictogram Down Right Arrow UL-RMDR









Ecoglo "Pictogram Down Right Arrow" S20 Signs are designed to clearly mark the direction of travel to the nearest exit. The signs will be clearly visible and readily understandable under all conditions of foreseeable use, including emergency conditions.

SIGN DEFINITION

Exit down right from here.

UL 924 LISTED

Ecoglo "Pictogram Down Right Arrow" S20 signs are UL 924 tested and listed.

UL Product File No: E516232

COMPLIANCE

Ecoglo "Pictogram Down Right Arrow" S20 signs are UL924 tested to meet viewing distances of 50 feet (15.24 metres) and 75 feet (22.86 metres) for compliance with NFPA 101 Life Safety Code and any other performance based building codes. Pictogram graphics and meanings are in compliance with NFPA 170 and ISO 16069.

PERFORMANCE

The signs will be operational for at least 90 minutes after failure of the main lighting provided they have been continuously illuminated by a reliable light source with a minimum of 5 ft-candles (54 lux).

Luminance - S20 grade signs easily exceed PSPA class G UV Resistance - Loss of luminance after 1000 hrs ASTM G-155 Cycle 1 exposure: <10%

Salt Spray Resistance – ASTM B117: Pass Washability – ASTM D4828: Pass Rate of Burning – ASTM D635: Pass Surface Flammability - ASTM E162: Pass

Toxicity - Bombardier Toxic Gas Generation Test SMP800-C: Pass

Radioactivity - ASTM D3648: Pass

COMPOSITION

The high visibility flat panel is manufactured from 5005 0.9mm aluminium sheet. Custom made photoluminescent pigments are embedded in thermoset polyester carriers to integrally bond the active ingredients onto the aluminium sheet following curing at high temperature.

INSTALLATION

Signs are supplied with fixers for mounting flat on a wall. Brackets for ceiling or flag mounting are also available.

ORDERING

The product is available in 2 sizes to meet viewing distances of 50 feet (15.24 metres) and 75 feet (22.86 metres).

PRODUCT CODE	PRODUCT	SIGN SIZE	MAXIMUM VIEWING DISTANCE		
S20-UL-RMDR392223-50	Pictogram Down Right Arrow	392mm x 223mm	50 feet (15.24m)		
S20-UL-RMDR480280-75	Pictogram Down Right Arrow	480mm x 280mm	75 feet (22.86m)		
Mounting Brackets (Take one sign or two signs back to back)					
BR1-392	Ceiling Mount Bracket for S20-UL-RMDR392223-50				
BR1-480	Ceiling Mount Bracket for S20-UL-RMDR480280-75				
BR1-223	Flag Mount Bracket for S20-UL-RMDR392223-50				
BR1-280	Flag Mount Bracket for S20-UL-RMDR480280-75				

Chain suspension is also available.

Contact


Ecoglo International Limited

Product Data Sheet - Pictogram Up Left Arrow UL-RMUL

2020 V1







Ecoglo "Pictogram Up Left Arrow" S20 Signs are designed to clearly mark the direction of travel to the nearest exit. The signs will be clearly visible and readily understandable under all conditions of foreseeable use, including emergency conditions.

SIGN DEFINITION

Exit up left from here.

UL 924 LISTED

Ecoglo "Pictogram Up Left Arrow" S20 signs are UL 924 tested and listed. UL Product File No: E516232

COMPLIANCE

Ecoglo "Pictogram Up Left Arrow" S20 signs are UL924 tested to meet viewing distances of 50 feet (15.24 metres) and 75 feet (22.86 metres) for compliance with NFPA 101 Life Safety Code and any other performance based building codes. Pictogram graphics and meanings are in compliance with NFPA 170 and ISO 16069.

PERFORMANCE

The signs will be operational for at least 90 minutes after failure of the main lighting provided they have been continuously illuminated by a reliable light source with a minimum of 5 ft-candles (54 lux).

Luminance - S20 grade signs easily exceed PSPA class G UV Resistance - Loss of luminance after 1000 hrs ASTM G-155

Cycle 1 exposure: <10%
Salt Spray Resistance — ASTM B117: Pass
Washability — ASTM D4828: Pass
Rate of Burning — ASTM D635: Pass
Surface Flammability - ASTM E162: Pass

Toxicity - Bombardier Toxic Gas Generation Test SMP800-C: Pass

Radioactivity - ASTM D3648: Pass

COMPOSITION

The high visibility flat panel is manufactured from 5005 0.9mm aluminium sheet. Custom made photoluminescent pigments are embedded in thermoset polyester carriers to integrally bond the active ingredients onto the aluminium sheet following curing at high temperature.

INSTALLATION

Signs are supplied with fixers for mounting flat on a wall. Brackets for ceiling or flag mounting are also available.

ORDERING

The product is available in 2 sizes to meet viewing distances of 50 feet (15.24 metres) and 75 feet (22.86 metres).

PRODUCT CODE	PRODUCT	SIGN SIZE	MAXIMUM VIEWING DISTANCE		
S20-UL-RMUL392223-50	Pictogram Up Left Arrow	392mm x 223mm	50 feet (15.24m)		
S20-UL-RMUL480280-75	Pictogram Up Left Arrow	480mm x 280mm	75 feet (22.86m)		
Mounting Brackets (Take one sign or two signs back to back)					
BR1-392	Ceiling Mount Bracket for S20-UL-RMR392223-50				
BR1-480	Ceiling Mount Bracket for S20-UL-RMR480280-75				
BR1-223	Flag Mount Bracket for S20-UL-RMR392223-50				
BR1-280	Flag Mount Bracket for S20-UL-RMR480280-75				

Chain suspension is also available.

Contact


Ecoglo International Limited

Product Data Sheet - Pictogram Down Left Arrow UL-RMDL

2020 V1







Ecoglo "Pictogram Down Left Arrow" S20 Signs are designed to clearly mark the direction of travel to the nearest exit. The signs will be clearly visible and readily understandable under all conditions of foreseeable use, including emergency conditions.

SIGN DEFINITION

Exit down left from here.

UL 924 LISTED

Ecoglo "Pictogram Down Left Arrow" S20 signs are UL 924 tested and listed. UL Product File No: E516232

COMPLIANCE

Ecoglo "Down Left Arrow" S20 signs are UL924 tested to meet viewing distances of 50 feet (15.24 metres) and 75 feet (22.86 metres) for compliance with NFPA 101 Life Safety Code and any other performance based building codes. Pictogram graphics and meanings are in compliance with NFPA 170 and ISO 16069.

PERFORMANCE

The signs will be operational for at least 90 minutes after failure of the main lighting provided they have been continuously illuminated by a reliable light source with a minimum of 5 ft-candles (54 lux).

Luminance - S20 grade signs easily exceed PSPA class G UV Resistance - Loss of luminance after 1000 hrs ASTM G-155

Cycle 1 exposure: <10%

Salt Spray Resistance – ASTM B117: Pass Washability – ASTM D4828: Pass Rate of Burning – ASTM D635: Pass Surface Flammability - ASTM E162: Pass

Toxicity - Bombardier Toxic Gas Generation Test SMP800-C: Pass

Radioactivity - ASTM D3648: Pass

COMPOSITION

The high visibility flat panel is manufactured from 5005 0.9mm aluminium sheet. Custom made photoluminescent pigments are embedded in thermoset polyester carriers to integrally bond the active ingredients onto the aluminium sheet following curing at high temperature.

INSTALLATION

Signs are supplied with fixers for mounting flat on a wall. Brackets for ceiling or flag mounting are also available.

ORDERING

The product is available in 2 sizes to meet viewing distances of 50 feet (15.24 metres) and 75 feet (22.86 metres).

PRODUCT CODE	PRODUCT	SIGN SIZE	MAXIMUM VIEWING DISTANCE			
S20-UL-RMDL392223-50	Pictogram Down Left Arrow	392mm x 223mm	50 feet (15.24m)			
S20-UL-RMDL480280-75	Pictogram Down Left Arrow	480mm x 280mm	75 feet (22.86m)			
Mounting Brackets (Take one sign or two signs back to back)						
BR1-392	Ceiling Mount Bracket for S20-UL-RMDL392223-50					
BR1-480	Ceiling Mount Bracket for S20-UL-RMDL480280-75					
BR1-223	Flag Mount Bracket for S20-UL-RMDL392223-50					
BR1-280	Flag Mount Bracket for S20-UL-RMDL480280-75					

Chain suspension is also available.

Contact

Ecoglo International Limited

Appendix 2

Ecoglo International Ltd

Installation Instructions





Installation Instructions For

Signs Surface Mounted Signs

Ecoglo exit signs are to be installed only where there will be sufficient natural or artificial light to keep them charged whenever the building is occupied.

If unsure, contact Ecoglo



Ecoglo International Limited



Signs Surface Mounted Signs

Mounting Location

- At doors: mount on a vertical surface within 600mm of the door where the sign is least likely to be obscured from view. Where the ceiling is directly above the top of the door, the sign can be mounted on the door as long as the door is outward opening, and has a self-closer mechanism.
- On walls: mount 2 2.5 metres above floor level, or where it is least likely to be obscured from view.
- When installing the sign make sure it is parallel to the nearest horizontal building feature, so that it looks level to the eye.





Mounting Surfaces

- Timber: screw install (use all 4 holes in the sign).
- Plasterboard: screw install with suitable anchors (use all 4 holes in the sign).
- Glass: adhere with suitable high strength white foam back mounting tape. For signs up to 420mm x 230mm apply two strips of tape 200mm x 25mm near the top and bottom of the sign.
- Concrete, Solid plaster, Steel: adhere with Bostik Seal'N"Flex FC or Wurth KD Bond and seal, and use suitable foamback tape to ensure sign stays in position while the adhesive is curing.









Installation Instructions For

Sign Brackets

Flag and Ceiling Mounted Signs

Ecoglo exit signs are to be installed only where there will be sufficient natural or artificial light to keep them charged whenever the building is occupied.

If unsure, contact Ecoglo



Ecoglo International Limited Email: info@ecoglo.com

www.ecoglo.com



Sign Brackets Flag & Ceiling Mounted Signs

Note: For signs without pre-drilled holes, place the mounting bracket over the sign and, using the holes in the bracket, mark on the sign where the screws are to go. Remove sign and drill holes where required.

1. Assembling the Bracket




 Place a washer on screw and insert into top-left corner of first sign.




• Place mounting bracket over screw.



• If required, place second sign over screw onto opposing side of bracket. Ensure the signs are facing the correct direction.



• Place a washer and nut onto screw and tighten with fingers.



• Using supplied Hex Key tighten the nut until flush with surface of sign.



· Repeat previous steps on all corners.

Sign Brackets Flag & Ceiling Mounted Signs

2. Installing the Bracket



- Once mounting location has been decided hold flat to wall or ceiling.
- When installing the sign make sure it looks level to the eye.



 Using screwdriver or battery drill mount sign using screws provided.

Mounting Surfaces

- Mounting surfaces:
- Timber: screw install (use all 4 holes in the bracket).
- Plasterboard, Concrete, Solid plaster: screw install with suitable anchors (use all 4 holes in the bracket).
- Steel: screw or rivet install as appropriate (use all 4 holes in the bracket).







Installation Instructions For

Signs

Suspension Mounted Signs

Ecoglo exit signs are to be installed only where there will be sufficient natural or artificial light to keep them charged whenever the building is occupied.


If unsure, contact Ecoglo



Ecoglo International Limited



Signs Suspension Mountined Signs



Mounting Location

• When installing the sign make sure it is parallel to the nearest horizontal building feature, so that it looks level to the eye.

Mounting Surfaces

- Use chain or wire from suitable anchor points on the building.
 Attach to the top 2 holes in the Ecoglo sign with key rings or D-shackles.
- If installed in locations where the sign may be blown around, attach 2 wires or chains to each of the top 2 holes in the Ecoglo sign. The wires or chains should be hung at an angle, for example from 4 points that mark out a 1 metre square.





Appendix 3

Ecoglo International Ltd

Product Test Reports

MasterFormat Section 26 53 00 - Exit Signs

Contents	Page
ASTM G155-04 Cycle 1 1000hrs, Standard Practice for Operating Xenon Arc Light Apparatus for Exposure of Nonmetallic Materials	34
ASTM B117-97 1000hrs, Standard Practice for Operating Salt Spray (Fog) Apparatus	37
ASTM D4828-94 (2003), Standard Test Methods for Practical Washability of Organic Coatings	38
ASTM D635-03, Standard Test Method for Rate of Burning and/or Extent and Time of Burning Plastics in a Horizontal Position	39
ASTM E162-02, Standard Test Method for Surface Flammability of Materials Using a Radiant Heat Energy Source	40
Bombardier Toxic Gas Generation Test SMP800-C	43
ASTM D3648-2004, Standard Practices for the Measurement of Radioactivity	40
UL 924 Standard for Exit Signs, Emergency Lighting and Power Equipment	46
High Temperature Curing (HTC) Test	54



REPORT Intertek ETL SEMKO

3933 US ROUTE 11 CORTLAND, NEW YORK 13045

Order No. 3078911

Date: November 15, 2005

REPORT NO. 3078911CRT-006

TEST OF FOUR PHOTOLUMINESCENT MATERIAL MODELS

RENDERED TO

ECOGLO LTD.
77 KINGSLEY ROAD
CHRISTCHURCH, NEW ZEALAND 8002

DATA REQUESTED

Luminance measurements after activation tests on four photoluminescent material models after UV exposure in accordance with New York City Building Code Reference Standards RS 6-1 and RS 6-1A; Photoluminescent Low-level Exit Path Markings.

AUTHORIZATION

This test service was authorized by signed quote number 18761099.

DEVICES SUBMITTED

The client submitted three photoluminescent material samples each of four Models: G3001C/E2071C, and G5001C/H5001C. The samples were received by Intertek on June 18, 2005 in undamaged condition, and tested as received. The sample designations are E2218Z through E2223Z.

DATE OF TESTS

June 28, 2005 through November 13, 2005.

TEST SUMMARY

NYC Building Code RS 6-1A Photoluminescent Low-level Exit Path Markings Model G3001C/E2071C Model G5001C/H5001C

Clause 1.0 Brightnes Rating Post UV Exposure

Complies

Complies

An independent organization testing for safety, performance, and certification.

EQUIPMENT LIST

Equipment Used	Model Number	Control Number	Calibration Date
Optronic Luminance Standard Optronic based Luminance Meter consisting of:	455-6-2	Y174	09/30/04
Optronic Photometer	730C	E290	06/23/05
Optronic Direct Viewing Module	600	** *	
Optronic Amplified Photodetector	730-5H-LED		***
Fisher Scientific Stopwatch	011	N853	05/05
UDT Illumination Meter	S371R	L060	09/02/04

TEST AND TEST METHOD

Selective Process

After evaluation at Intertek, it was determined that Models G3001C and E2071C are identical in regards to luminance performance and that Models G5001C and H5001C are identical in regards to luminance performance.


Luminance Measurements Before and After Weathering Test

The luminance measurements were made on the photoluminescent test samples with the Intertek License Plate Test Apparatus. The center of each test sample was measured at normal (0°) viewing angle. The aperture of the Optronic based luminance meter was adjusted in order to view the maximum area on the test sample. The Intertek License Plate Test Apparatus consists of a Optronic based luminance meter and a horizontal and vertical movement system. The luminance calibration of the luminance meter is traceable to the National Institute of Standards and Technology through the calibration of the Optronic Luminance Standard.

The test samples were conditioned for at least 16 hours at zero footcandle illumination. The photoluminescent material samples were then conditioned for 120 minutes (two hours) by 2 footcandle illumination from a 4100K fluorescent light source. Luminance measurements were made on each test sample at two minutes intervals after conditioning for a period of one hour and at ninety minutes after conditioning. Luminance measurements were reported for ten minutes, sixty minutes and ninety minutes after conditioning.

Weathering Tests

The test samples were sent to Canesis Network Limited for 1000 hours exposure to Xenon Arc light apparatus per ASTM G155 Cycle 1. The samples were returned to Intertek for the post UV luminance measurements. Average post UV luminance measurements must be at least 90% of the initial average luminance measurements at each time interval.



RESULTS OF TEST

Luminance Measurements After Two Hours Activation Period

Model No. G5001C/H5001C Intertek Sample Nos. E2220Z, E2218Z, E2219Z

	Luminance (mcd/m²)				
Time After	Sample	Sample	Sample		Specified
Exposure	One	Two	Three	Average	Minimum
	<u> </u>	Pre UV Exp	osure		
Ten Minutes	41.1	40.8	42.3	41.4	30
One Hour	9.96	9.66	10.25	9.96	7.0
Ninety Minutes	6.56	6.37	6.78	6.57	5.0
	E	ost UV Ex	posure		
Ten Minutes	3 7.6	37.5	36.9	37.3	37.3*
One Hour	10.09	9.54	10.19	9.94	8.96*
Ninety Minutes	6.97	6.41	7.02	6.80	5.91*

Model No. G3001C/E2071C Intertek Sample Nos. E2222Z, E2221Z, E2223Z

A.F.			Lun	ilnance (m	cd/m")	
Time After Exposure	Sample	Sample	Sample		Specified	
	Exposure	One	Two	Three	Average	Minimum
			re UV Exp	osure		
	Ten Minutes	105.6	104.7	107.3	105.9	30
	One Hour	29.0	28.5	29.2	28.9	7.0
	Ninety Minutes	20.2	19.7	20.1	20.0	5.0
		<u>F</u>	ost UV Ex	<u>oosure</u>		
	Ten Minutes	99.1	97.2	100.0	98.8	95.3*
	One Hour	27.3	28.4	27.6	27.8	26.0*
	Ninety Minutes	18.1	19.4	18.4	18.6	18.0*

^{*} Specified minimum is 90% of average initial luminance value at each time interval

In Charge Of Tests:

David Ellis Project Engineer Photometric Testing

Attachment: None

Report Reviewed By:

Ernest Dykeman

Senior Project Engineer

Photometric Testing



Report No: XC2278/R1

TEST REPORT

File: BPB/MISC

SALT SPRAY TESTING OF STAIR NOSING

SAMPLE DETAILS

Client:

Delwyn Ralston

LincLab Ltd

Private Bag 4749

Christchurch New Zealand

Sample Details:

Five samples of aluminium stair nosings with anti-slip and photoluminescence

inserts.

Requirements:

To determine the salt spray resistance on the stair nosing.

2 TEST DETAILS-NATA REGISTRATION 219

2.1 Salt Spray

The samples were exposed in a Singleton Model 21 Salt Spray Cabinet for 500 hours. A second sample of 120201 J was kept as a reference sample. The salt spray testing was carried out in accordance with ASTM B117-97 'Standard Test Method of Salt Spray (Fog) Testing'.

2.2 Evaluation

After exposure, the samples were evaluated in accordance with ASTM D1654-92 'Evaluation of Painted or Coated Specimens Subject to Corrosive Environment. The degree of corrosion was determined in accordance with ASTM D610. The anti-slip properties were assessed visually at 10 x magnification. The photoluminescence of the exposed samples was compared with that of the reference sample in a dark room.

3 RESULTS

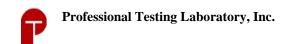
Sample No	XC 2278/F	XC 2278/G	XC 2278/H	XC 2278/I	XC 2278/J
Details	Aluminium stair nosing Labelled 120201F	Aluminium stair nosing Labelled 120201G	Aluminium stair nosing Labelled 120201H	Aluminium stair nosing Labelled 1202011	Aluminium stair nosing Labelled 120201J
Degree of Corrosion	0.5 % (Rating 9)	0.3 % (Rating 9)	0.3 % (Rating 9)	0.2 % (Rating 9)	0.2 % (Rating 9)
Anti Slip Properties	No deterioration observed	No deterioration observed	No deterioration observed	No deterioration observed	No deterioration observed
Photo - luminescence	No deterioration observed	No deterioration observed	No deterioration observed	No deterioration observed	No deterioration observed

G. Ecchion

G Eccleston Senior Materials Scientist 9 April 2001 National Association of Testing Authorities, Australia

NAIA Endorsed Test Report This document may not be reproduced except in full.

AS/NZS ISO 9001 Quality System Certified Organisation



TEST REPORT

DATE: 07/07/2005	TEST NUMBER: 096346

TEST METHOD CONDUCTED	ASTM D4828 Washability of Organic Materials
-----------------------	---

	DESCRIPTION OF TEST SAMPLE
IDENTIFICATION	E2071
COLOR	Photoluminescent
ROLL	
CONSTRUCTION	
FIBER	
BACKING	
REFERENCE	

GENERAL PRINCIPLE

This test method covers the determination of the relative ease of removal of common soil and stains from interior coatings. The stains used in this procedure include: crayon, pen, lipstick, and 3M soil. The soilants are applied to the material and are subsequently removed manually using a sponge and liquid cleaner. The area stained is rated for color change and the number of cleaning cycles reported at the point of complete removal. Three replicates of each stain were applied with the results reported as the average of all three ratings.

TEST RESULTS

	Crayon	Felt Tip Pen	Lipstick	3M soil
Gloss Change	None	None	None	None
Color Change	None	None	None	None
Erosion	None	None	None	None
Cycles to Clean	74	7	31	14
Rating	10	10	10	10

NOTE: This sample **PASSES** the requirements as listed in the New York Department of Buildings RS6-1A section 6-1A 2.0

APPROVED BY:

This report is provided for the exclusive use of the client to whom it is addressed. It may be used in its entirety to gain product acceptance from duly constituted authorities. This report applies only to those samples tested and is not necessarily indicative of apparently identical of similar products. This report, or the name of Professional Testing Laboratory Inc. shall not be used under any circumstance in advertising to the general public.

714 Glenwood Place Dalton, GA 30721 Phone: 706-23833 Fax: 706-226-6787 email: protest@optilink.us



TEST REPORT

DATE: 07/07/2005 TEST NUMBER: 096346

|--|

	ASTM D635 Standard Test Method for Rate of Burning and or
TEST METHOD CONDUCTED	Extent and Time of Burning of Self-Supporting Plastics in a
	Horizontal Position

	DESCRIPTION OF TEST SAMPLE
IDENTIFICATION	E2071
COLOR	Photoluminescent
ROLL	
CONSTRUCTION	
FIBER	
BACKING	
REFERENCE	

GENERAL PRINCIPLE

This method covers a small scale procedure for comparing the relative rate of burning and the extent and time of burning of self-supporting plastics that are tested in the horizontal position. A bar of the material is supported at one end. The free end is exposed to a gas flame for 30 seconds. The time and extent of burning are measured and reported. An average burn rate is reported over ten test specimens.

TEST RESULTS

	Burn Rate	Time of Burn	Extent of Burn
Specimen 1	No Burn Rate	0 Seconds	Did Not Ignite
Specimen 2	No Burn Rate	0 Seconds	Did Not Ignite
Specimen 3	No Burn Rate	0 Seconds	Did Not Ignite
Specimen 4	No Burn Rate	0 Seconds	Did Not Ignite
Specimen 5	No Burn Rate	0 Seconds	Did Not Ignite
Specimen 6	No Burn Rate	0 Seconds	Did Not Ignite
Specimen 7	No Burn Rate	0 Seconds	Did Not Ignite
Specimen 8	No Burn Rate	0 Seconds	Did Not Ignite
Specimen 9	No Burn Rate	0 Seconds	Did Not Ignite
Specimen 10	No Burn Rate	0 Seconds	Did Not Ignite
Average	No Burn Rate	0 Seconds	Did Not Ignite

APPROVED BY:

Lang asleny

This report is provided for the exclusive use of the client to whom it is addressed. It may be used in its entirety to gain product acceptance from duly constituted authorities. This report applies only to those samples tested and is not necessarily indicative of apparently identical of similar products. This report, or the name of Professional Testing Laboratory Inc. shall not be used under any circumstance in advertising to the general public.

714 Glenwood Place

Dalton, GA 30721

39 Phone: 706-226-3283

Fax: 706-226-6787

email: protest@optilink.us

CALIFORNIA INSTITUTE OF ELECTRONICS AND MATERIALS SCIENCE

2115 Flame Tree Way, Hemet, CA 92545 • Phone: 951 929 2659; Fax: 951 929 1057 • www.ciems.com

JALITE USA P.O. No. APR 15 of APRIL 15, 2005

DIVISION OF ELECTRONIC MEASUREMENTS AND DEVICES

Page 1 of 2

TEST REPORT

NO. 850850821B of 20 MAY 2005

BRIGHTNESS, RADIOACTIVITY AND FLAME SPREAD TEST

Table 1. LUMINANCE TEST (Contact Method)

No.	Sample	Tested Area Diameter	Area	Duration	t a t i o n Illuminance	after t	e (Brightness) he time period	d of
		mm	cm ²	min	lx	10 min	60 min	90 min
1	Ecoglo-G3001c	56.39	25.0	120.0	21.63	111	28.8	19.7

CONCLUSION: 1. The tested samples of Ecoglo-G3001c meet the requirements of NYC Building Code Ref. STD RS 6-1, para. 1.4.

2. The material tested has the Brightness Rating of 111-29-20.

Table 2. RADIOACTIVITY TEST

No.	Matanial	T			
	Material	α-count	β-count	γ-count	Comments
1 radioactive	Ecoglo-G3001c	<0.01	<0.01	<0.01	Non-

CONCLUSION: The tested samples of Ecoglo-G3001c meet the requirements of NYC Building Code Ref. STD RS 6-1, para. 4.2.

(continued on page 2)

CIEMS TEST REPORT NO. 850850821B of 20 MAY 2005

Page 2 of 3

3. FLAME SPREAD TEST

No.	Material		r a m e t e r s Spec. Temperature Rise, β, K/kW	•	Flame Spread Index, I _s I	Comments
1	Ecoglo-G3001c	21.5	31.4	1.51	7.59	Ignites with difficulties

CONCLUSION: The tested samples of Ecoglo-G3001c meet the requirements of NYC Building Code Ref STD RS 6-1, para. 5.2.

TEST DESCRIPTION

- 1. The test per ISO 17398:2000, Clause 7.11 and NYC BC Ref. STD RS-1, para. 1.1 1.4 (brightness); ASTM D3648 and NYC BC Ref. STD RS-1, para. 4.1 4.2 (radioactivity); and ASTM E162 and NYC BC Ref. STD RS 6-1, para. 5.1 5.2 (flame spread). Test conditions: T=22°C, RH=47±2%, P=101.0±0.2 kPa.
- 2. The samples were preconditioned for the luminance test in the dark chamber and being wrapped in the black photografic paper for 63 hours, and were removed from the chamber immediately before the test. The test was performed in the windowless room lighted with the red photo-processing light. The excitation fluorescent light source has the maximum equivalent radiation intensity of $1.94 \cdot 10^7 \, \text{W/m}^2$ ($4.3 \cdot 10^3 \, \text{K}$) with $\lambda_{\text{max}} = 674 \, \text{nm}$.
- 3. The radiation intensity readings were taken at nine different points on the surface of each of the samples tested with the samples located inside and outside of the radiation insulation chamber and under twelve angles between the normal to the sample surface and the direction of the field of gravity. The data in Table 2 were processed to exclude both the cosmic and the earth radiation background noise.
- 4. The experimental error evaluated by the partial derivatives and least squares methods does not exceed 5%, 4% and 6.5% for the luminance, radioactivity and flame spread measurements, respectively. The data on the standard deviation are kept on file at CIEMS.

5. INSTRUMENTS AND DEVICES USED

- Digital Photometer Model 840006 SSL (0 to 20,000 lx), Digital Scotopic/Photopic Meter Model SL-3101 SLC
- Radiometer/Photometer Model DR-2000 w/Si Detector GS
- Goniometer Model 3501-08 FD
- Moseley X-Y Recorder Model 7035B HP
- 50A, 6V Stabilized Power Supply Model SC-506FAVD HBC
- Precision Micrometer Model 25/100 Krupp/Hommelwerke
- Radiation Pyrometer Model ST-30 Raynger
- Digital Timer Model Labchron-1402 LLI
- Programmed Temperature/Humidity Controller Model 100
- Geiger-Mueller Counter Model SGM-49C PRI

(continued on page 3)

TEST REPORT NO. 850850821B of 20 MAY 2005

Page 3 of 3

- Scintillator Counter Model 111 PRI
- Digital Nuclear Radiation Monitor Model DX-1 ITS
- Flame Spread Testing Device Model 394-19DI BD
- Digital Pyrometer Model Metis-MP25 SensorTherm GmbH (100°C 700°C, 2.0 μm 2.8 μm)
- Optical Pyrometer Model MX-2 Raytek
- IR Thermometer Model IR550 DKS
- Precision Potentiometer/Thermometer Model 8659-AZ L&N
- Microscopes: Model 9700 TSC, Model 500 PH, Model Tukon-300 Wilson
- Starrett Dial Indicator Model 25-109 (1.27 μm/div)
- Digital Hydrothermometer Model 63-844 MI, Barometer Model 602650 SB.
- 6. Reference materials used for the test setup calibration:
 - NIST SRM 4233C (Cs-137-Ba-137m) for the radiation measurements
 - NIST SRM 1002d (I_s =153, Q=36.5) for the flame spread test.
- 7. The equipment used in the test meets the applicable NIST, ASTM, ASME, OSHA and State requirements and was calibrated with the standards traceable to the NIST. The calibration was performed per ANSI/ISO ASQ Q9004-2000, ISO 10012-1:1992, ISO 10012-2:1997, MIL-STD-45662, MIL-I-45208, NAVAIR-17-35-MTL-1, CSP-1/03-93 and the instruments manufacturers' specifications.
- 8. The equipment passed a periodic accuracy test in June 2004. The linear and volume measure instruments and equipment were calibrated in December 2004. Next test June 2005.

TEST ENGINEER: 51

DIVISION MANAGER: Cynthia Smythe



BODYCOTE • 2395 SPEAKMAN DRIVE, MISSISSAUGA, ONTARIO, CANADA L5K 1B3 • TEL: (905) 822-4111 • FAX: (905) 823-1446

Bombardier SMP 800-C Toxic Gas Generation on "Ecoglo E2071" HPPL Composite

A Report To: **Professional Testing Laboratory, Inc.**

714 Glenwood Place Dalton, GA 30721

USA

Phone: (706) 226-3283 Fax: (706) 226-6787

Attention: Lee Phillips

Submitted By: Fire Testing

Report No. 05-02-519

3 pages + 1 appendix

Date: July 12, 2005

Bodycote Materials Testing Canada Inc.

Bombardier SMP 800-C on "Ecoglo E2071" HPPL Composite

Page 2 of 3

For: Professional Testing Laboratory, Inc.

Report No. 05-02-519

ACCREDITATION

Standards Council of Canada, Registration #1.

REGISTRATIONS

- ISO 9001:2000, registered by QMI, Registration #001109.
- New York City Department of Buildings, MEA Division, Registration #110-05-L.

SPECIFICATIONS OF ORDER

Determine toxic gas production according to Bombardier SMP 800-C, as per your P.O. #2005-062905 dated June 29, 2005.

IDENTIFICATION

(BMTC sample identification number 05-02-S0519)

Composite, abrasive strip and high performance photoluminescent (HPPL) material on aluminum tracking substrate, approximately 2.1 to 2.4 mm in total thickness, identified as "Ecoglo E2071".

SAMPLE PREPARATION

Specimens were supplied as a two-material composite strip with two separate, and compositionally different materials attached to an aluminum tracking substrate. Since this strip represents the final product, it was determined that this test procedure was appropriate. Requisite specimen sizes were created by butting two strips of the material together vertically in the specimen holders, in alternate stripes, in an attempt to offer maximum exposure to both materials.





Far Left. Composite marking system shown as supplied (cut to length).

Right: Test specimen (2 sections butted together vertically) shown in sample holder with abrasive strip and HPPL ridges alternating.

TEST RESULTS

Bombardier SMP 800-C

Toxic Gas Generation

		Flaming Mode	Non-Flaming <u>Mode</u>	Specified <u>Maxima</u>
Carbon Monoxide (CO ppm)	at 1.5 minutes	<10	<10	-
	at 4.0 minutes	10	<10	-
	at maximum	463	<10	3500
Carbon Dioxide (CO2 ppm)	at 1.5 minutes	< 50	<50	-
	at 4.0 minutes	1850	< 50	-
	at maximum	13400	<50	90000
		11		

Bodycote Materials Testing Canada Inc.

Bombardier SMP 800-C on "Ecoglo E2071" HPPL Composite

Page 3 of 3

For: Professional Testing Laboratory, Inc.

Report No. 05-02-519

TEST RESULTS (Cont..)

Bombardier SMP 800-C

Toxic Gas Generation

	Flaming <u>Mode</u>	Non-Flaming Mode	Specified <u>Maxima</u>
Nitrogen Oxides (as NO2 ppm)	2	1	100
Sulfur Dioxide (SO2 ppm)	<1	<1	100
Hydrogen Chloride (HCl ppm)	7	9	500
Hydrogen Fluoride (HF ppm)	<2	<2	100
Hydrogen Bromide (HBr ppm)	<1	<1	100
Hydrogen Cyanide (HCN ppm)	2	<1	100
Original Weight (g) (including substrate)	24.8	24.4	_
Final Weight (g) (including substrate)	<u>20.9</u>	<u>24.2</u>	-
Weight Loss (g)	3.9	0.2	-
Weight Loss (%)	15.86	0.78	-
Time to Ignition (s)	125	Did not ignite	-
Burning Duration (s)	Not determinable	-	=

CONCLUSIONS

The photoluminescent composite material on aluminum identified in this report, when tested at a total approximate thickness of 2.1 to 2.4 mm, meets Bombardier requirements as they pertain to toxic gas production (Bombardier SMP 800-C) and therefore meets the toxicity requirements of paragraph 3.0 of the New York City Building Code § 27-383(b) Reference Standard RS 6-1A (Photoluminescent exit path markings).

Note: This is an electronic copy of the report. Signatures are on file with the original report.

I. Smith,Fire Testing.

Richard J. Lederle, Fire Testing.

Note: This report consists of 3 pages, including the cover page, that comprise the report "body". It should be considered incomplete if all pages are not present. Additionally, the Appendix of this report comprises a cover page, plus 1 page.

Certificate Number Report Reference

UL-US-2001292-0 E516232-20200629

Date 11-Aug-2020

Issued to:

Ecoglo International Ltd
77 Kingsley St Christchurch

New Zealand 8023

This is to certify that representative samples of

FWBX - Exit Signs, Self-luminous and Photoluminescent

See Addendum Page for Product Designation(s).

Have been investigated by UL in accordance with the

Standard(s) indicated on this Certificate.

Standard(s) for Safety: UL 924, 10th Ed., Issue Date: 2016-05-09, Revision Date:

2020-05-05

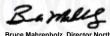
Additional Information: See the UL Online Certifications Directory at

https://iq.ulprospector.com for additional information

This Certificate of Compliance does not provide authorization to apply the UL Mark. Only the UL Follow-Up Services Procedure provides authorization to apply the UL Mark.

Only those products bearing the UL Mark should be considered as being UL Certified and covered under UL's Follow-Up Services.

Look for the UL Certification Mark on the product.



Bruce Mahrenholz, Director North American Certification Program

UL LLC



Certificate Number UL-US-2001292-0

Report Reference E516232-20200629

Date 11-Aug-2020

This is to certify that representative samples of the product as specified on this certificate were tested according to the current UL requirements

Model	Category Description
S20-UL-EX353183-50, Rated viewing distance 50 ft, minimum 5 ft-c fluorescent or LED external illumination. "Suitable for Floor Proximity Installation" or equivalent wording.	Self-Luminous And Photoluminescent Exit Signs
S20-UL-EX481249-75, Rated viewing distance 75 ft, minimum 5 ft-c fluorescent or LED external illumination. "Suitable for Floor Proximity Installation" or equivalent wording.	Self-Luminous And Photoluminescent Exit Signs
S20-UL-EXL353183-50, Rated viewing distance 50 ft, minimum 5 ft-c fluorescent or LED external illumination. "Suitable for Floor Proximity Installation" or equivalent wording.	Self-Luminous And Photoluminescent Exit Signs
S20-UL-EXL481249-75, Rated viewing distance 75 ft, minimum 5 ft-c fluorescent or LED external illumination. "Suitable for Floor Proximity Installation" or equivalent wording.	Self-Luminous And Photoluminescent Exit Signs
S20-UL-EXR353183-50, Rated viewing distance 50 ft, minimum 5 ft-c fluorescent or LED external illumination. "Suitable for Floor Proximity Installation" or equivalent wording.	Self-Luminous And Photoluminescent Exit Signs
S20-UL-EXR481249-75, Rated viewing distance 75 ft, minimum 5 ft-c fluorescent or LED external illumination. "Suitable for Floor Proximity Installation" or equivalent wording.	Self-Luminous And Photoluminescent Exit Signs
S20-UL-EXRL353183-50, Rated viewing distance 50 ft, minimum 5 ft-c fluorescent or LED external illumination. "Suitable for Floor Proximity Installation" or equivalent wording.	Self-Luminous And Photoluminescent Exit Signs
S20-UL-EXRL481249-75, Rated viewing distance 75 ft, minimum 5 ft-c fluorescent or LED external illumination. "Suitable for Floor Proximity Installation" or equivalent wording.	Self-Luminous And Photoluminescent Exit Signs
S20-UL-RMDA392223-50, Rated viewing distance 50 ft, minimum 5 ft-c fluorescent or LED external illumination. "Suitable for Floor Proximity Installation" or equivalent wording.	Self-Luminous And Photoluminescent Exit Signs
S20-UL-RMDA480280-75, Rated viewing distance 75 ft, minimum 5 ft-c fluorescent or LED external illumination. "Suitable for Floor Proximity Installation" or equivalent	Self-Luminous And Photoluminescent Exit Signs



Bruce Mahrenholz, Director North American Certification Program

UL LLC

Certificate Number UL-US-2001292-0

Report Reference E516232-20200629

Date 11-Aug-2020

wording.	a March March March March
S20-UL-RMDL392223-50, Rated viewing distance 50 ft, minimum 5 ft-c fluorescent or LED external illumination. "Suitable for Floor Proximity Installation" or equivalent wording.	Self-Luminous And Photoluminescent Exit
S20-UL-RMDL480280-75, Rated viewing distance 75 ft, minimum 5 ft-c fluorescent or LED external illumination. "Suitable for Floor Proximity Installation" or equivalent wording.	Self-Luminous And Photoluminescent Exit Signs
S20-UL-RMDR392223-50, Rated viewing distance 50 ft, minimum 5 ft-c fluorescent or LED external illumination. "Suitable for Floor Proximity Installation" or equivalent wording.	Self-Luminous And Photoluminescent Exit Signs
S20-UL-RMDR480280-75, Rated viewing distance 75 ft, minimum 5 ft-c fluorescent or LED external illumination. "Suitable for Floor Proximity Installation" or equivalent wording.	Self-Luminous And Photoluminescent Exit Signs
S20-UL-RML392223-50, Rated viewing distance 50 ft, minimum 5 ft-c fluorescent or LED external illumination. "Suitable for Floor Proximity Installation" or equivalent wording.	Self-Luminous And Photoluminescent Exit Signs
S20-UL-RML480280-75, Rated viewing distance 75 ft, minimum 5 ft-c fluorescent or LED external illumination. "Suitable for Floor Proximity Installation" or equivalent wording.	Self-Luminous And Photoluminescent Exit Signs
S20-UL-RMR392223-50, Rated viewing distance 50 ft, minimum 5 ft-c fluorescent or LED external illumination. "Suitable for Floor Proximity Installation" or equivalent wording.	Self-Luminous And Photoluminescent Exi Signs
S20-UL-RMR480280-75, Rated viewing distance 75 ft, minimum 5 ft-c fluorescent or LED external illumination. "Suitable for Floor Proximity Installation" or equivalent wording.	Self-Luminous And Photoluminescent Exi Signs
S20-UL-RMUA392223-50, Rated viewing distance 50 ft, minimum 5 ft-c fluorescent or LED external illumination. "Suitable for Floor Proximity Installation" or equivalent wording.	Self-Luminous And Photoluminescent Exi Signs
S20-UL-RMUA480280-75, Rated viewing distance 75 ft, minimum 5 ft-c fluorescent or LED external illumination. "Suitable for Floor Proximity Installation" or equivalent wording.	Self-Luminous And Photoluminescent Exit Signs
S20-UL-RMUL392223-50, Rated viewing distance 50 ft, minimum 5 ft-c fluorescent or LED external illumination. "Suitable for Floor Proximity Installation" or equivalent wording.	Self-Luminous And Photoluminescent Exi Signs
S20-UL-RMUL480280-75, Rated viewing distance 75 ft, minimum 5 ft-c fluorescent or LED external illumination.	Self-Luminous And Photoluminescent Exi Signs

Bambles

Bruce Mahrenholz, Director North American Certification Program

UL LLC

Certificate Number UL-US-2001292-0

Report Reference E516232-20200629

Date 11-Aug-2020

"Suitable for Floor Proximity Installation" or equivalent	
wording.	In Malin Malin Malin Malin
S20-UL-RMUR392223-50, Rated viewing distance 50 ft,	Self-Luminous And Photoluminescent Exit
minimum 5 ft-c fluorescent or LED external illumination.	Signs
"Suitable for Floor Proximity Installation" or equivalent	LAVIII. WILL WILL WILL WILL WI
wording.	~_ /, /, / _ /, / _ /, / _ /, / _ /, / _ /, / _ /, / _ /, / _ / _
S20-UL-RMUR480280-75, Rated viewing distance 75 ft,	Self-Luminous And Photoluminescent Exit
minimum 5 ft-c fluorescent or LED external illumination.	Signs
"Suitable for Floor Proximity Installation" or equivalent	
wording.	

Bamery

Bruce Mahrenholz, Director North American Certification Program

UL LLC

Certificate Number UL-CA-2000839-0
Report Reference E516232-20200629

Date 11-Aug-2020

Issued to: Ecoglo International Ltd

77 Kingsley St Christchurch

New Zealand 8023

This is to certify that representative samples of

FWBX7 - Exit Signs, Self-luminous and Photoluminescent

Certified for Canada

See Addendum Page for Product Designation(s).

Have been investigated by UL in accordance with the

Standard(s) indicated on this Certificate.

Standard(s) for Safety: ULC S572, 2nd Ed., Issue Date: 2017-02-01

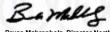
Additional Information: See the UL Online Certifications Directory at

https://ig.ulprospector.com for additional information

This Certificate of Compliance does not provide authorization to apply the UL Mark. Only the UL Follow-Up Services Procedure provides authorization to apply the UL Mark.

Only those products bearing the UL Mark should be considered as being UL Certified and covered under UL's Follow-Up Services.

Look for the UL Certification Mark on the product.





UL LLC



Certificate Number UL-CA-2000839-0

Report Reference E516232-20200629

Date 11-Aug-2020

This is to certify that representative samples of the product as specified on this certificate were tested according to the current UL requirements

Model	Category Description
S20-UL-EX353183-50, Rated viewing distance 50 ft, minimum 5 ft-c fluorescent or LED external illumination. "Suitable for Floor Proximity Installation" or equivalent wording.	Self-Luminous And Photoluminescent Exit Signs
S20-UL-EX481249-75, Rated viewing distance 75 ft, minimum 5 ft-c fluorescent or LED external illumination. "Suitable for Floor Proximity Installation" or equivalent wording.	Self-Luminous And Photoluminescent Exit Signs
S20-UL-EXL353183-50, Rated viewing distance 50 ft, minimum 5 ft-c fluorescent or LED external illumination. "Suitable for Floor Proximity Installation" or equivalent wording.	Self-Luminous And Photoluminescent Exit Signs
S20-UL-EXL481249-75, Rated viewing distance 75 ft, minimum 5 ft-c fluorescent or LED external illumination. "Suitable for Floor Proximity Installation" or equivalent wording.	Self-Luminous And Photoluminescent Exit Signs
S20-UL-EXR353183-50, Rated viewing distance 50 ft, minimum 5 ft-c fluorescent or LED external illumination. "Suitable for Floor Proximity Installation" or equivalent wording.	Self-Luminous And Photoluminescent Exit Signs
S20-UL-EXR481249-75, Rated viewing distance 75 ft, minimum 5 ft-c fluorescent or LED external illumination. "Suitable for Floor Proximity Installation" or equivalent wording.	Self-Luminous And Photoluminescent Exit Signs
S20-UL-EXRL353183-50, Rated viewing distance 50 ft, minimum 5 ft-c fluorescent or LED external illumination. "Suitable for Floor Proximity Installation" or equivalent wording.	Self-Luminous And Photoluminescent Exit Signs
S20-UL-EXRL481249-75, Rated viewing distance 75 ft, minimum 5 ft-c fluorescent or LED external illumination. "Suitable for Floor Proximity Installation" or equivalent wording.	Self-Luminous And Photoluminescent Exit Signs
S20-UL-RMDA392223-50, Rated viewing distance 50 ft, minimum 5 ft-c fluorescent or LED external illumination. "Suitable for Floor Proximity Installation" or equivalent wording.	Self-Luminous And Photoluminescent Exit Signs
S20-UL-RMDA480280-75, Rated viewing distance 75 ft, minimum 5 ft-c fluorescent or LED external illumination. "Suitable for Floor Proximity Installation" or equivalent	Self-Luminous And Photoluminescent Exit Signs



Bruce Mahrenholz, Director North American Certification Program

UL LLC

 Certificate Number
 UL-CA-2000839-0

 Report Reference
 E516232-20200629

Date 11-Aug-2020

wording.	
S20-UL-RMDL392223-50, Rated viewing distance 50 ft, minimum 5 ft-c fluorescent or LED external illumination. "Suitable for Floor Proximity Installation" or equivalent wording.	Self-Luminous And Photoluminescent Exi Signs
S20-UL-RMDL480280-75, Rated viewing distance 75 ft, minimum 5 ft-c fluorescent or LED external illumination. "Suitable for Floor Proximity Installation" or equivalent wording.	Self-Luminous And Photoluminescent Exi Signs
S20-UL-RMDR392223-50, Rated viewing distance 50 ft, minimum 5 ft-c fluorescent or LED external illumination. "Suitable for Floor Proximity Installation" or equivalent wording.	Self-Luminous And Photoluminescent Exi Signs
S20-UL-RMDR480280-75, Rated viewing distance 75 ft, minimum 5 ft-c fluorescent or LED external illumination. "Suitable for Floor Proximity Installation" or equivalent wording.	Self-Luminous And Photoluminescent Exi Signs
S20-UL-RML392223-50, Rated viewing distance 50 ft, minimum 5 ft-c fluorescent or LED external illumination. "Suitable for Floor Proximity Installation" or equivalent wording.	Self-Luminous And Photoluminescent Exi Signs
S20-UL-RML480280-75, Rated viewing distance 75 ft, minimum 5 ft-c fluorescent or LED external illumination. "Suitable for Floor Proximity Installation" or equivalent wording.	Self-Luminous And Photoluminescent Exi Signs
S20-UL-RMR392223-50, Rated viewing distance 50 ft, minimum 5 ft-c fluorescent or LED external illumination. "Suitable for Floor Proximity Installation" or equivalent wording.	Self-Luminous And Photoluminescent Exi Signs
S20-UL-RMR480280-75, Rated viewing distance 75 ft, minimum 5 ft-c fluorescent or LED external illumination. "Suitable for Floor Proximity Installation" or equivalent wording.	Self-Luminous And Photoluminescent Exi Signs
S20-UL-RMUA392223-50, Rated viewing distance 50 ft, minimum 5 ft-c fluorescent or LED external illumination. "Suitable for Floor Proximity Installation" or equivalent wording.	Self-Luminous And Photoluminescent Exi Signs
S20-UL-RMUA480280-75, Rated viewing distance 75 ft, minimum 5 ft-c fluorescent or LED external illumination. "Suitable for Floor Proximity Installation" or equivalent wording.	Self-Luminous And Photoluminescent Exi Signs
S20-UL-RMUL392223-50, Rated viewing distance 50 ft, minimum 5 ft-c fluorescent or LED external illumination. "Suitable for Floor Proximity Installation" or equivalent wording.	Self-Luminous And Photoluminescent Exi Signs
S20-UL-RMUL480280-75, Rated viewing distance 75 ft, minimum 5 ft-c fluorescent or LED external illumination.	Self-Luminous And Photoluminescent Exi Signs

Bambles

Bruce Mahrenholz, Director North American Certification Program

UL LLC

 Certificate Number
 UL-CA-2000839-0

 Report Reference
 E516232-20200629

Date 11-Aug-2020

"Suitable for Floor Proximity Installation" or equivalent	
wording.	In William Dia William United
S20-UL-RMUR392223-50, Rated viewing distance 50 ft,	Self-Luminous And Photoluminescent Exit
minimum 5 ft-c fluorescent or LED external illumination.	Signs
"Suitable for Floor Proximity Installation" or equivalent	II. Willy Wills Wills Wills Will
wording.	YE MALMATURATURE
S20-UL-RMUR480280-75, Rated viewing distance 75 ft,	Self-Luminous And Photoluminescent Exit
minimum 5 ft-c fluorescent or LED external illumination.	Signs
"Suitable for Floor Proximity Installation" or equivalent	
wording.	

Bamely

Bruce Mahrenholz, Director North American Certification Program

UL LLC



Allunga Exposure Laboratory

Tel: + 61 7 4778 1697 Fax: +61 7 4422 0009 Lat 19°S, 147°E Email:test@allunga.com.au Web:www.allunga.com.au Mail: Locked Bag 369, Aitkenvale Mail Centre, Queensland, AUSTRALIA 4814

Attention Delwyn Ralston

Ecoglo International Ltd 77 Kingsley St

Sydenham Christchurch 8023

New Zealand

Report Name Samples / 1-6 @ 20 min @ 150°C

Duration 20 min @ 150°C

Your Reference Samples / 1-6
Our Reference 20D06WW1-6
Report Date 07-Apr-2020

Exposure Type: See Below **Book & Page:** 909/66

Date Exposed 06-Apr-2020 Site: Townsville (Main)

Authorised AEL Signatory: Chris Cooper

Notes:

EXPOSURE

Expose samples for 20 minutes at 150°C, as per client instructions.

Instrument: WiseVen WOF-105 Precision Laboratory Oven.

REPORT STANDARDS

VISUAL ASSESSMENT OF CHANGE

Based on Standard: AS/NZS 1580.481.1:1998 Coatings Exposed to Weathering (12 Parameters of Change)

Degree of colour change - AS/NZS 1580.481.1.12
Degree of Blistering - AS/NZS 1580.481.1.9 Blistering

Degree of distortion/shrinkage

AS/NZS, ISO Rating scale: 0-5. 0 = No change, 5 = Complete change

NOTE: AS/NZS 1580.481.1.9 Degree of Blistering Rating is in two parts, Density (D) and Size (S) Method 481.1.1.9: Degree of Blistering

0 = None

1 = Less than few

2 = Few

3 = Medium

4 = Medium-dense

5 = Dense

Note: Report prepared >24 Hours post exposure to allow any colour changes associated with energy absorption/radiation to dissipate. Photos taken at 45 minutes and at 24 hours.

Page 1 of 2

Exposure conducted: 06 April 2020. Report Prepared: 07 April 2020.

Evaluation based on As 1580 481 Colour: D65/10 General Appearance 1.9 (J) Blistering Discolouration Visible Rustina 1.11 (L) Mould, Algae, Fungus Dirt Retention 1.13 Change of Gloss Ford Image Clarity Erosion FD Film Defects Checking 1.8 (G) Cracking liahter 54 Flaking & Peeling

All Samples Tested As Received length measurements in mm bluer includes mould vellower localized no noticeable change greyer whiter surface distortion increase adhesion failure continued slight wide variation md moderate servere



Allunga Exposure Laboratory

Tel: + 61 7 4778 1697 Fax: +61 7 4422 0009 Lat 19°S, 147°E Email:test@allunga.com.au Web:www.allunga.com.au Mail: Locked Bag 369, Aitkenvale Mail Centre, Queensland, AUSTRALIA 4814

Chris Cooper

Attention Delwyn Ralston

Ecoglo International Ltd

77 Kingsley St

Sydenham Christchurch 8023

New Zealand

Report Name Samples / 1-6 @ 20 min @ 150°C

Duration 20 min @ 150°C

Your Reference Samples / 1-6

Our Reference 20D06WW1-6 Report Date 07-Apr-2020

Exposure Type: See Below **Book & Page:** 909/66

Date Exposed 06-Apr-2020 Site: Townsville (Main)

Authorised AEL Signatory:

Client Ref	Colour Change	Blistering	Distortion
Hazard tape	0 t	0	1-2
G3-001	0	0	0
S5 sign (1)	0	0	0
S5 sign (2)	0	0	0
S20	0	0	0
A20	1 d g	-	5

Client Ref.	Comments
Hazard tape	Tape has an 'orange peel' wrinkling across whole surface. See photographs
A20	Sample melted onto substrate trapping air in small voids that subsequently expanded giving appearance of blistering, substrate distorted as sample cooled. Exposed material appears a trace darker and greener 24 hours after exposure. See photographs.

 Evaluation based on As 1580.481

 1.1
 General Appearance

 1.2
 Discolouration

 1.3
 Dirt Collection

 1.4
 Dirt Retention

 1.5
 Change of Gloss

 1.6 (E)
 Erosion

 1.7 (F)
 Checking

 1.8 (G)
 Cracking

Flaking & Peeling

Colour: D65/10

1.9 (J) Blistering
(K) Visible Rusting

1.11 (L) Chalking

1.13 Mould, Algae, Fungus
FIC Ford Image Clarity
FD Film Defects
d Darker
I lighter

55

Page 2 of 2

All Samples Tested As Received
b bluer
y yellower
g greyer
wh whiter
f fade
i increase
c continued
w wide variation

length measurements in mm
includes mould
loc localized
nnc no noticeable change
sd surface distortion
ws water spotting
af adhesion failure
S slight
md moderate
sv servere

Appendix 4

Ecoglo International Ltd

Safety Data Sheet

Ecoglo International Safety Data Sheet

1. Identification

Product Name

Ecoglo UL 924 Flat Panel Signs including: S20-UL-RMR392223-50, S20-UL-RMR480280-75, S20-UL-RML392223-50,

S20-UL-RML480280-75, S20-UL-RMUA392223-50, S20-UL-RMUA480280-75, S20-UL-RMDA392223-50,

S20-UL-RMDA480280-75, S20-UL-RMDR392223-50, S20-UL-RMDR480280-75, S20-UL-RMDL392223-50,

S20-UL-RMDL480280-75, S20-UL-RMUR392223-50, S20-UL-RMUR480280-75, S20-UL-RMUL392223-50,

S20-UL-RMUL480280-75, S20-UL-EX353183-50, S20-UL-EX481249-75, S20-UL-EXR353183-50, S20-UL-EXR481249-75,

S20-UL-EXL353183-50, S20-EXL481249-75, S20-UL-EXRL353183-50, S20-UL-EXRL481249-75

Manufacturer Details

Company: Ecoglo International Ltd

Address: 77 Kingsley St, Christchurch 8440, New Zealand

Phone No: +64 3 348 3781

2. Hazard Identification

Not classified as hazardous or dangerous as per GHS.

3. Composition/information on ingredients

Component	CAS No.	Proportion
Aluminium Alloy (5005)	-	40-70%
Strontium Aluminate based photoluminescent pigment	-	10-40%
Cross-linked thermoset polyester based resins	-	10-30%
Other components	-	< 1%

- **4. First-aid measures** No special measures required.
- **5. Fire-fighting measures** No special measures required.
- **6. Accidental release measures** Not applicable.
- **7. Handling and storage** Cut edges may be sharp. No special storage requirements.
- 8. Exposure controls and personal protection Wear gloves when handling.

9. Physical and chemical properties

Appearance: Solid sheet material

Odour: N/A
Melting point: N/A

Specific gravity: 2.2-2.7 g/cc

Volatile: N/A
Vapour pressure: N/A
Vapour density: N/A
Solubility in water: Insoluble

Flammability: Not easily combustible. Passes Bombardier SMP 800-C Toxic gas generation test

Explosivity: Not explosive

10. Stability and reactivity

Hazardous reactions: None known Radioactivity: Not Radioactive

- **11. Toxicological information** No toxicological properties.
- **12. Ecological information** No ecological hazards.
- **13. Disposal considerations** Offcuts can be sent for aluminium recycling.
- **14. Transport information** Not restricted.
- **15. Regulatory information** None applicable to product.
- **16.** Any other relevant information None.

This information is offered in good faith to the best of our current knowledge. No warranty, expressed or implied, regarding the accuracy of this data, the hazards connected with use of the material, or the results to be obtained from the use thereof, is made. Ecoglo International Ltd. assumes no responsibility for damage or injury from the use of this product.

Appendix 5

Ecoglo International Ltd

Quality Assurance Document



Ecoglo International Ltd

QUALITY POLICY

E.I.L is a world leader in the manufacture of photoluminescent signage and path marking. We pride ourselves on our strong focus on compliance and durability. Our policy is to achieve sustainable growth by offering quality products and service. All of our staff are committed to continual quality improvement. The company has earned respect and credibility, at an international level, as a result of our contributions to building code development around photoluminescent system design.

E.I.L maintains an ISO 9001:2016 compliant Business Management System. Management will ensure that all staff are committed to the principles of this system and its continual development.

Our key objectives are:

- To ensure that all products meet contractual and relevant regulatory obligations, both national and international.
- To offer a cost effective and sustainable alternative to traditional electrical lighting that all areas of industry can adopt in a safe and practical manner.
- To offer the most durable photoluminescent products on the market and back them with the best warranty and after-sales support.
- To identify and implement new processes to reduce our product cost without increasing our environmental impact.

Our strategy to achieve these goals is:

- Maintain a high level of staff input on quality control.
- Focus on keeping our staff fully aware of our expected quality output.
- Explore all opportunities to improve our products and processes.
- Effectively recognise the limitations of our product range and work with our clients and competitors to deliver the best result for our clients.
- Be active and engaged in the wider fire safety industry.
- Review any complaints or criticism and use them to construct educational material that assists all levels of industry, both national and international.

Ecoglo International Ltd.

77 Kingsley Street Christchurch, New Zealand www.ecoglo.com Signed:

Trevor Dimond

Name:

10 October 2019

Appendix 6

Ecoglo International Ltd

Warranty



Ecoglo International Limited Warranty for Photoluminescent Performance of HTC* Signs and Products

1. We warrant the photoluminescent performance of both Signs and Products, manufactured using our High Temperature Curing (HTC) process, for a period of:

thirty years from the date of installation for standard Signs and Products which are positioned **indoors**; and

fifteen years from the date of installation for **outdoor** Signs (specially coated for **outdoor** conditions) and Products which are positioned **outdoors**.

- 2. This warranty assumes correct installation and normal conditions of use and maintenance but does not cover normal wear and tear. This warranty does not cover deterioration due to abuse, mistreatment, natural disasters (e.g. fire, flood), exposure to harmful chemicals or environments or any other use or exposure not recommended in our product literature. In particular, this warranty is void in the following circumstances:
 - 2.1 The Signs and/or Products have been misused, neglected, damaged, abused or involved in an accident.
 - 2.2 The Signs and/or Products have been improperly installed, operated, repaired or maintained.
 - 2.3 The Signs and/or Products have been modified.
 - 2.4 The Signs and/or Products have been used outside their stated specifications, capacity and operating parameters.
- 3. If you have a claim that, in our reasonable judgement, satisfies the terms of this warranty, we shall replace the defective Sign or Product (material only).
- 4. This is an express warranty. It is your sole and exclusive remedy. We disclaim any other express or implied warranties, including warranties of merchantability or fitness for purpose, to the maximum extent permitted by law. Under no circumstances shall we accept liability for any injury to persons, damage to property, loss of profits, loss of operations or other direct, indirect, special, incidental, or consequential losses, costs and damages whether incurred by you, your guests, licensees, invitees or other third parties. Our liability under any circumstance, whether in contract, tort or otherwise, shall not, in the aggregate, exceed the price that you paid for the Sign and/or Product.
- 5. Some countries do not allow certain disclaimers, limitations or exclusions in warranties. Therefore, the above disclaimers, limitations and exclusions may not apply to you. This warranty gives you specific legal rights. You may have other rights or remedies pursuant to the laws of your country. Nothing in this limited warranty should be construed as limiting or restricting any other right or remedy available to you, except as allowed by the law in your country.

^{*}Manufactured using High Temperature Curing (HTC)

Appendix 7

Ecoglo International Ltd

Maintenance and Cleaning Instructions



Ш

Instructions For

Maintenance and Cleaning

Exit Signs and Escape Path Markings



Ecoglo International Limited Email: info@ecoglo.com

www.ecoglo.com



Maintenance and Cleaning Instructions For Exit Signs and Escape Path Markings

Overview

- Regular maintenance and cleaning to remove any obstructions or built up dirt and deposits will ensure the Ecoglo products continue performing to expectation.
- The photoluminescence will continue performing even after UV exposure or exposure to moisture.

Floor Mounted Products

- Check nothing is covering up the product.
- Visually inspect for any sign of damage.
- Vacuuming or brushing with a stiff bristle head brush (dry or wet) is often enough to keep the strips clean.
- The glowing strip can also be wiped clean with a (dry or wet) sponge or cloth.
- High-pressure water (but not steam cleaning) can also be used.
- Observation will determine if cleaning is required however a regular clean every 4 to 6 weeks or after particularly heavy use should ensure correct performance.

Wall Mounted Products

- Check nothing is covering up the sign.
- · Visually inspect for any sign of damage.
- Dusting with a soft cloth or brush is often enough to keep the signs clean.
- The glowing material can also be wiped clean with a (dry or wet) sponge or cloth.
- Observation will determine if cleaning is required.

Note

- Do not use highly alkaline or acidic cleaning agents. The pH of the cleaning agents should be between pH 5 and pH 12.
- If cleaning agents are applied at more than pH 10, the Ecoglo material should be rinsed with pH neutral (pH 6 to pH 8) solution afterwards.

For more detailed information re inspection and maintenance procedures for signs please see Photoluminescent Lighting Council Standard PLCS 101 2019, Part C - Inspection and Maintenance (available for download from the Homepage at www.plcouncil.com.au)



Ecoglo International Limited

Email: info@ecoglo.com Web: www.ecoglo.com

